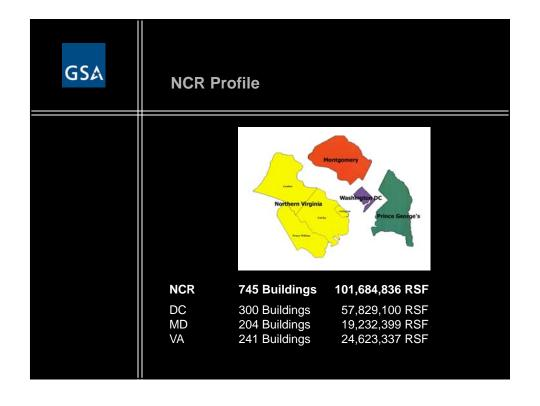
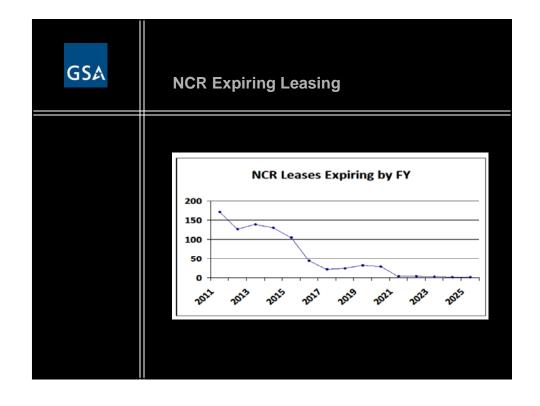



GSA	PBS Profile—FY10
	<ul> <li>Landlord for Federal Civilian Agencies</li> <li>Portfolio of 9,624 Assets</li></ul>



GSA	NCR Profile—Leasing			
	Buildings	RSF	Leases	Annual Rent
Region	508	55,958,525	812	\$1,825,752,996
DC	146	23,161,312	298	\$ 904,665,050
MD	140	10,952,778	162	\$ 261,715,996
VA	222	21,844,435	352	\$ 659,371,950













GSA	Change: The Leasing Process
	<ul> <li>Standard FedBizOpps Announcement and Procurement Summary Page</li> <li>BOMA Standards for Space Measurement</li> <li>MasterFormat Model for TI Construction Costs</li> </ul>

